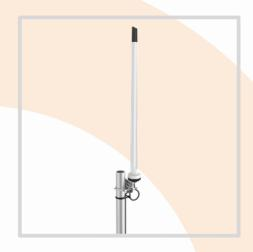


ANTENNAS | OMNI-300 SERIES

OMNI-DIRECTIONAL, LORA/HELIUM/IOT ANTENNA

868 - 930 MHz; 4.5 dBi





868 - 930 MHz

Fire Resistant



-40°C to 80°C



Omni-

Directional



Machine to

Machine





Things











AREAS



- Covers the 868 MHz to 930 MHz band for IoT/M2M deployment
- Covers the LoRa and ISM frequency bands
- Popular choice for installers due to its versatility
- Vandal and water-resistant enclosure (IP65)

Product Overview

The OMNI-300 antenna is an omni-directional, medium gain antenna that covers the 868 to 930 MHz frequency bands. It is ideal for Machine to Machine (M2M) and Internet of Things (IoT) applications that communicate through the LoRa, and ISM bands for long distance communication. The OMNI-300 antenna increases signal reliability, ensures higher data throughput, and provides a stable, high-quality connection. The OMNI-300 is a popular choice for installers because of its versatile mounting options, as it can be wall or pole mounted and comes with an N-Type (female) connector at its base. The antenna is dust and water-resistant with an IP65 rating, making it ideal for outdoor deployment.

1

Features

- Medium gain, omni-directional antenna
- Lightweight and rugged design
- Wall and pole mountable
- Ideal for IoT/M2M deployments
- Water and dust ingress protected (IP 65)

Application Areas

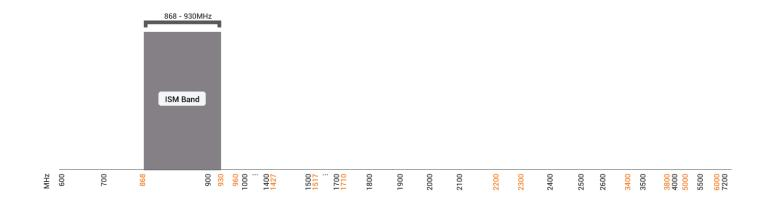
- M2M applications where machines and measurement devices need to be connected for real time monitoring
- Utilities for power and water metering
- Security industry where cameras and other security equipment needs to be monitored
- Increase system transmission reliability





Frequency Bands

The OMNI-300 is an omni-directional antenna that works from | 868 - 930 MHz |



Antenna Derivatives

Product Order Code (SKU)	A-OMNI-0300-V2-01	A-OMNI-0300-V2-02
Ports	1	1
SISO / MIMO	SISO	SISO
Coax Cable Type	N/A	HDF 195
Coax Cable Length	N/A	5m
Connector Type	N-Type (F)	RPSMA (M)
Weight	0.25 kg	0.40 kg
Packaged Weight	0.515 kg	0.64 kg
EAN	6009710922033	6009710924310

^{*}The coax cable & connector are factory mounted to the antenna

OMNI-300



Electrical Specifications

Frequency Bands: 868 - 930 MHz

Gain (Max): 4.5 dBi

VSWR: <2:1

Feed Power Handling: 10 W

Input Impedance: 50 Ohm (nominal)

Polarisation: Linear Vertical

Coax cable loss: 0.385 dB/m @ 900 MHz

DC short: Yes

Product Box Contents

Antenna: A-OMNI-0300

Mounting Bracket: Attached pole and wall mount bracket **Mechanical Specifications**

Product Dimensions (L x W): 553 mm x Ø50 mm

(Excl. mounting bracket)

595 mm x 130 mm x 65 mm **Packaged Dimensions:**

Radome Material: ABS (Halogen Free)

Pantone - Cool Gray (1C) **Radome Colour:**

RAL - 7047

Pantone - Black **End Cap Colour:**

RAL - Black

Mounting Type: Wall and Pole mount options

Environmental Specifications, Certification & Approvals

Wind Survival: ≤160 km/h

Temperature Range (Operating): -40°C to +80°C

Environmental Conditions: Outdoor/Indoor

Water Ingress Protection Ratio/Standard: IP 65

MIL-STD 810G/ASTM B117 Salt Spray:

Operating Relative Humidity: Up to 98%

Storage Humidity: 5% to 95% - non-condensing

Storage Temperature: -40°C to +80°C

Enclosure Flammability Rating: UL 94-HB

Impact Resistance: IK 08

Complies with CE and RoHS standards **Product Safety & Environmental:**



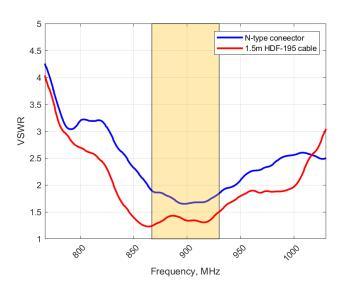






Antenna Performance Plots

VSWR



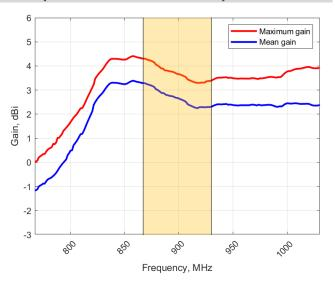
Voltage Standing Wave Ratio (VSWR)*

VSWR is a measure of how efficiently radio-frequency power is transmitted from a power source, through a transmission line, into a load. In an ideal system, 100% of the energy is transmitted which corresponds to a VSWR of 1:1.

The OMNI-300 delivers superior performance across all bands with a VSWR of <2:1.

*VSWR measured with a 1.5m low loss cable.

GAIN (EXCLUDING CABLE LOSS)



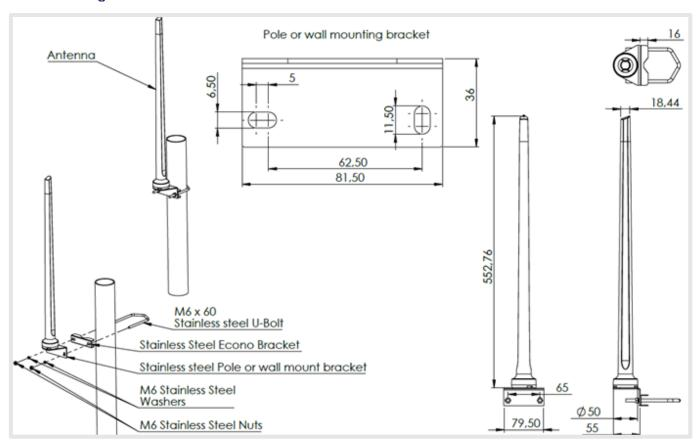
Gain⁺ in dBi

4.5 dBi is the peak gain across all bands from 868 - 930 MHz

†Antenna gain measured with polarisation aligned standard antenna

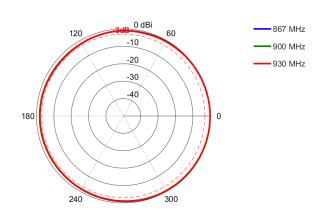


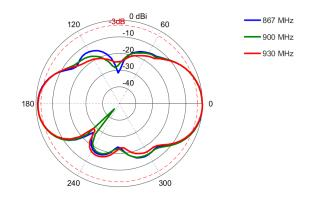
Technical Drawings



Radiation Patterns

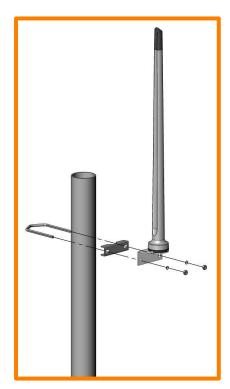








Mounting Options



Pole Mount

Wall/Pole mount bracket included



Wall Mount

Wall/Pole mount bracket included



Additional Accessories

Extension Cables: Up to 15m HDF 195 Various connectors available Installation poles and brackets available

See accessories technical specifications on www.poynting.tech

CONTACT POYNTING

Poynting Antennas (Pty) Ltd - Head Office

Unit 4, N1 Industrial Park, Landmarks Avenue, Samrand, 0157, South Africa Phone: +27 (0) 12 657 0050 E-mail: info@poynting.tech

International Email: sales-global@poynting.tech

Poynting Europe

Regus Business Center Neue Messe Riem Kronstadter Straße 4 81677 München Germany

Phone: +49 89 7453 9002

E-mail: sales-europe@poynting.tech

Poynting USA

1804 Owen Court, Suite 104, Mansfield, TX 76063 USA

Phone: +1 817 533-8130 E-mail: sales-us@poynting.tech