MIMO-3-13



ANTENNAS | MIMO-3-13 SERIES

3-IN-1 TRANSPORTATION & AUTOMOTIVE ANTENNA

410 - 3800 MHz; 2X2 LTE (MIMO), 5.8 dBi; GPS/GLONASS, 21 dBi







LTF: 5.8 dBi:

GPS: 21 dBi



Increase

x Mb/s



Omni-

Directional





4G LTF





5G

Fire

Resistant

















70



698 - 960 MHz; 1427 - 1517 MHz; 1710 - 2700 MHz: 3400 - 3800 MHz

2X2 MIMO

3.5₺ **CBRS Band**



IP69K

Chemical

Machine to Machine

M2M

GPS Included -40°C to +80°C

410 - 470 MHz

GPS:

3-in-1 High performance multi frequency 2G/3G/4G/LTE/5G antenna

- 2X2 MIMO LTE & GPS / GLONASS
- Ultra-wideband, includes 450 MHz and 3.5 GHz CBRS bands
- Robust and water-resistant antenna (IP69K)
- Ideal for transportation and marine use
- Multi mounting options for easy installation

Product Overview

The MIMO-3-13 is a 3-in-1 high performance multi frequency antenna within a single housing, providing two cellular and a GPS/GLONASS antenna. The two cellular MIMO antennas (for 2G/3G/4G) covers the contemporary 698 MHz to 2700 MHz bands, as well as the new emerging LTE and 5G spectrum for 450MHz and 3.5GHz CBRS bands, which is becoming popular across the various international cellular network operators for LTE. The ultra-wideband performance of the antenna allows it to be used across different operators and technologies and is ready for future cellular technologies up to 3.8 GHz for 5G applications. The third antenna is a high-performance active GPS/GLONASS system operating down to -40°C. The MIMO-3-13 exceeds the performance of most competitors due to the attention to the design of this highperformance antenna. The radiation patterns of all radiating elements provide an excellent balance between omnidirectionality, pattern diversity and good radiation abilities at the desired elevation. This is an important criterion for the transportation and marine market, which the antenna was specifically designed for. Main applications are for commercial/industrial vehicles, marine, M2M and other IoT systems using a wide range of radio technologies, while remaining future proof over the wide frequency band.

Features

- Ultra-wideband from 410 to 470 MHz, 698 to 2700 MHz and 3400 to 3800 MHz bands.
- Cleverly designed decorrelated antennas give superior MIMO performance in the cellular bands
- Above features maintained from 698 to 5800 MHz in relevant bands, including the 450 MHz
- Includes high-performance GPS/GLONASS antenna
- Careful mechanical design provides ruggedness, corrosion, water, dust resistance (IP69K)
- Ground plane independent: MIMO-3 is designed with an internal ground plane, making the antenna suitable for implementation on all surface types.

Application Areas

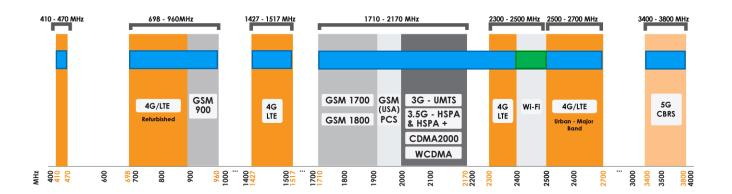
- Transport broadband, automation and telemetry for busses, utility, trucking and public safety vehicles
- Industrial factory automation, robotic machinery and other M2M systems telemetry
- Farming & garicultural automation such as M2M & IoT
- Broadband cellular distribution for marine / boats (inland and near costal vessels)
- Mining vehicles and machinery communications, telemetry and automation (M2M & IoT)





Frequency Bands

The MIMO-3-13 is a wide-band antenna that works from |410-470 MHz|698-960 MHz|1427-1517 MHz|1710-2700 MHz|3400-3800 MHz| and the following Wi-Fi frequency bands |2400-2500 MHz|



Indicates the LTE bands on which MIMO-3-13 works



Indicates the WI-FI bands on which MIMO-3-13 works

Antenna Overview

		GPS
Ports	1 & 2	3
SISO / MIMO	2x2 MIMO	N/A
Frequency Bands	410 - 3800 MHz	1575.42 MHz/1600 MHz
Peak Gain	5.8 dBi	21 dBi
Coax Cable Type	Twin HDF 195	RTK-031
Coax Cable Length	2m	2m
Connector Type	SMA (M)	SMA (M)

*The coax cables & connectors are factory mounted to the antenna



Electrical Specifications - Cellular

Frequency bands:410-470 MHz
698-960 MHz

1427-1517 MHz 1710-2700 MHz

3400-3800 MHz

Gain (max) Port 1 & 2: 1 dBi @ 410-470 MHz

3.5 dBi @ 698-960 MHz 4 dBi @ 1427-1517 MHz 5.8 dBi @ 1710-2700 MHz

4 dBi @ 3400-3800 MHz

VSWR Port 1 & 2: ≤ 2.5:1

across 90% of the bands

Feed power handling: 10 W

Input impedance: 50 Ohm (nominal)

Polarisation: Linear Vertical

Coax cable loss:0.250 dB/m @ 400 MHz
0.385 dB/m @ 900 MHz

0.507 dB/m @ 1500 MHz 0.565 dB/m @ 1800 MHz 0.666 dB/m @ 2400 MHz

0.788 dB/m @ 3000 MHz

Path to Ground:

GPS/Glonass Antenna Electrical Specifications

Frequency Range (GPS): 1575.42MHz/1600MHz

Gain (Max): 21+/-2dBi

VSWR: ≤1.5:1

DC Voltage: 2.7-3.3 V

DC Current: 5-15mA

Noise Figure: ≤1.5 dB

Nominal Impedance: 50Ω

Filter Out Band Attenuation: 12dB Min f0+50MHz,

16dBi Min f0-50MHz

RHCP

Voltage: 2.7 - 3.3V

Max. Power: 50 W

Coax cable loss: 0.71 dB/m @ 1500 MHz

Product Box Contents

Polarisation:

Antenna: A-MIMO-0003-V2-13

Mounting bracket: Threaded Spigots (Up to 60mm

clamping thickness), Adhesive Surface Mounting & Optional Magnetic Mount

Ordering Information

 Commercial name:
 MIMO-3-V2-13

 Order product code:
 A-MIMO-0003-V2-13

 EAN number:
 6009710923740

 EU Homologation number:
 E1*10R06/01*9550*00

Mechanical Specifications

Product dimensions 253 mm x 128 mm x 144 mm

Packaged dimensions: 265 mm x 211 mm x 204 mm

Weight: 1.2 kg

Packaged weight: 1.31 kg

Radome material: UV Stable ASA

Radome colour:

Brilliant White
Pantone P 179-1 C

Mounting Type: Spigot, Surface, and Magnetic mount options

Environmental Specifications, Certification & Approvals

Wind Survival: ≤220 km/h

Temperature Range -40°C to +80°C

(Operating):

Environmental Conditions: Outdoor/Indoor

Water ingress protection IP69K

ratio/standard:

Salt Spray: MIL-STD 810F/ASTM B117

Operating Relative Humidity: Up to 98%

Storage Humidity: 5% to 95% - non-condensing

Storage Temperature: -40°C to +80°C

Enclosure Flammability UL 94-HB

Rating:

Impact resistance: IK 10

Product Safety & Complies with CE and RoHS standards

Environmental:

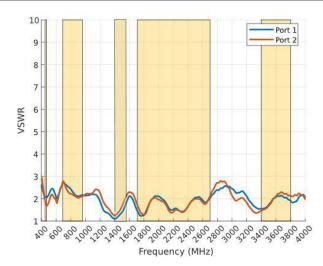






Antenna Performance Plots

VSWR: Cellular Antenna

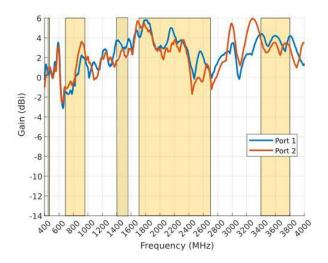


Voltage Standing Wave Ratio (VSWR)*

VSWR is a measure of how efficiently radio-frequency power is transmitted from a power source, through a transmission line, into a load. In an ideal system, 100% of the energy is transmitted which corresponds to a VSWR of 1:1.

The MIMO-3-13 delivers superior performance across all bands with a VSWR of \leq 2.5:1 across 90% of the band

Gain: Cellular Antenna



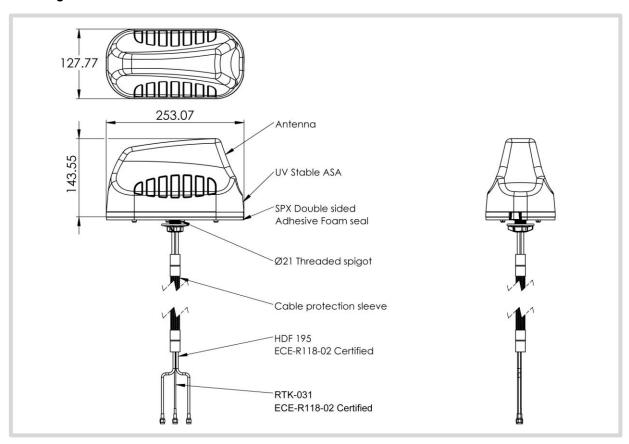
Gain+ in dBi

5.8 dBi is the peak gain across all bands from 410 -3800 MHz

Gain @ 410-470 MHz:	1 dBi
Gain @ 698-960 MHz:	3.5 dBi
Gain @ 1427-1517 MHz:	4 dBi
Gain @ 1710-2700 MHz:	5.8 dBi
Gain @ 3400-3800 MHz:	4 dBi

⁺Antenna gain measured with polarisation aligned standard antenna

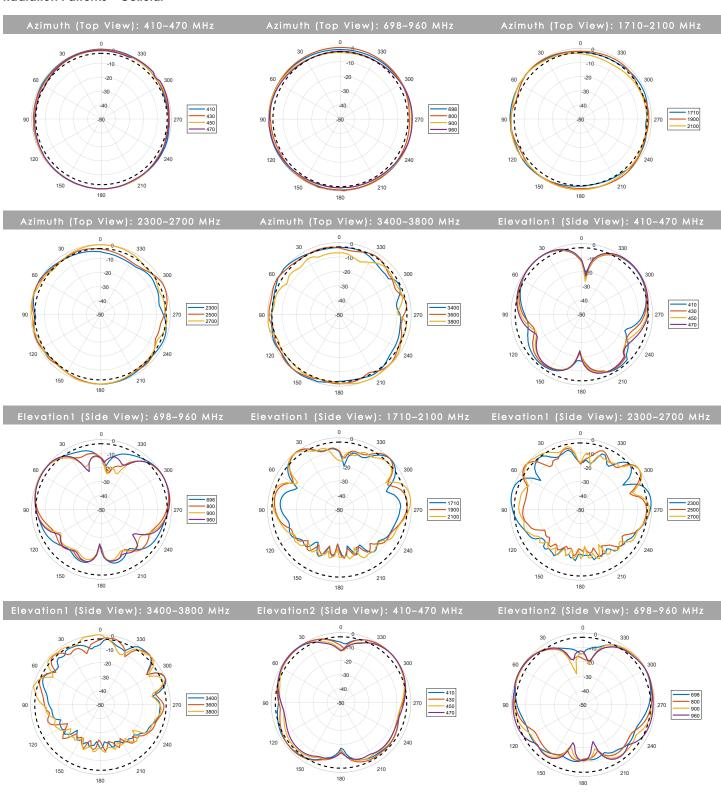
Technical Drawings



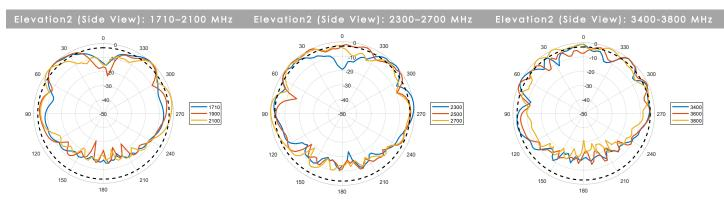
^{*}Measured with 2m low loss cable, 650 x 650 mm ground plane, and unused ports terminated with 50 Ω load



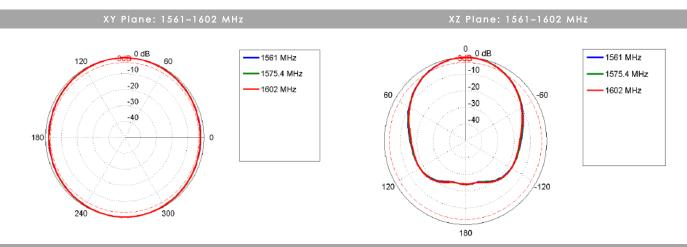
Radiation Patterns – Cellular



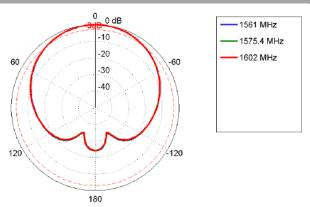




Radiation Patterns – GPS

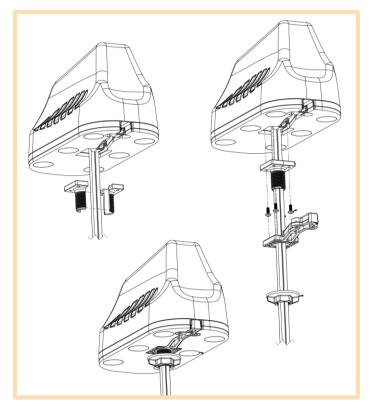






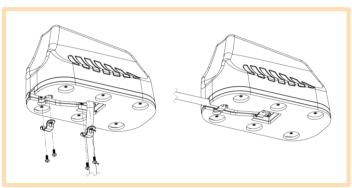


Mounting Options



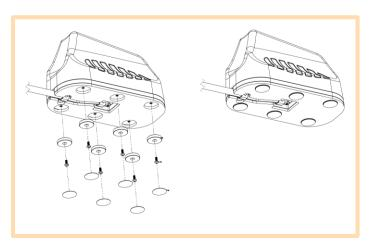
Standard Spigot Mount

Threaded Spigot Mounting



Surface Mount

Adhesive Surface Mounting



Magnetic Mount

Optional Magnetic Base Kit



Additional Accessories



A-MBK-0001-V1.0

Magnetic Base Kit



Various Cable Extensions Available

Poynting Antennas (Pty) Ltd - Head Office

Unit 4, N1 Industrial Park Landmarks Avenue, Samrand, 0157 South Africa

Phone: +27 (0) 12 657 0050 **E-mail:** sales@poynting.co.za

Poynting Europe

Regus Business Center Neue Messe Riem Kronstadter Straße 4 81677 München Germany

Phone: +49 89 208026538

E-mail: sales-europe@poynting.tech

Poynting USA

1804 Owen Court, Suite 104, Mansfield, TX 76063 USA

Phone: +1 817 533-8130

E-mail: sales-us@poynting.tech